# A FIRST APPROACH TO THE ESTIMATION OF BLACK CARBON PRODUCTION BY FOREST FIRES IN ANDALUSIAN MEDITERRANEAN FOREST

<sup>1</sup>J.A. GONZÁLEZ, <sup>1</sup>F.J. GONZÁLEZ-VILA, <sup>1</sup>O. POLVILLO, <sup>2</sup>G. ALMENDROS, <sup>3</sup>H. KNICKER

<sup>1</sup>Instituto de Recursos Naturales y Agrobiología, CSIC, P.O. Box 1052, 41080 Sevilla, Spain.

<sup>2</sup>Centro de Ciencias Medioambientales, CSIC, Serrano 115 bis, 28006 Madrid, Spain <sup>3</sup>Lehrsthul für Bodenkunde, TU München, 85350 Freising-Weihestephan, Germany

Abstract:. The recent history of wildfires in forested and natural areas from Andalusia is studied in terms of BC and soot production. An estimation of the potential BC emissions in Andalusia Autonomous Community, Spain is presented. The main forms of refractory carbon present in selected soils affected by wildfires are described as studied by pyrolytic (Py-CG/MS) and spectroscopic (<sup>13</sup>C NMR) techniques. It is estimated that up to 31221.8 t of refractory materials can be formed by forest fires in Andalusia every year. Among the Andalusian provinces, those in the coastal area (Malaga, Almeria, Huelva, Cadiz & Granada) show the higher potential for BC production in the range of 7.52-3.36 kg ha<sup>-1</sup> year<sup>-1</sup>, whereas BC production figures are lower in the the Guadalquivir Valley provinces (Seville, Jaen & Cordoba) with a BC potential production in the range of 1.94-0.72 kg ha<sup>-1</sup> year<sup>-1</sup>. Using direct pyrolysis, most of the pyrolysis products present in undisturbed natural soils (sugars, furans, lipids, peptidic derivatives, etc) vanishes and charred "non pyrolyzable" refractory carbonous materials dominate the pryrograms of the forest soils affected by fire. This dominant presence of condensed carbon in the soil organic carbon pool after a forest fire is again apparent when studying the CPMAS <sup>13</sup>C NMR spectra. A neat increase in the intensity of the aromatic C region is observed while that of the O-alkyl C region decreases drastically. For a better understanding of the global C cycle and turnover in Mediterranean forest soils, the identification and quantification of refractory carbonous materials is necessary. The effect of different forest management practices (ie. prescribed fires) in soil refractory C forms, and in restoring some of other functional qualities of Mediterranean ecosystems deserves investigation

Keywords: carbon sequestration, refractory carbon, geopolymers, Py-GC/MS, NMR

Resumen: Se analiza la producción de formas de Carbono recalcitrantes "Black Carbon" en áreas forestales y naturales de Andalucía con incendios recientes mediante técnicas de pirólisis (Py-CG/MS) y espectroscopía (<sup>13</sup>C NMR). Se estima que pueden formarse 31221.8 t/anuales de materiales refractarios en los incendios forestales de Andalucía. Las provincias costeras (Málaga, Almería, Huelva, Cádiz y Granada tienen mayor potencial de producción de "Black Carbon" con rangos entre 7,52 y 3,36 kg ha<sup>-1</sup> año<sup>-1</sup>, mientras que es más baja (1,94-0,72 kg ha<sup>-1</sup> año<sup>-1</sup>) en las del Valle del Guadalquivir (Sevilla, Córdoba y Jaén). Usando pirólisis directa, la mayor parte de los productos presentes en suelos naturales no perturbados (azúcares, furanos, lípidos, derivados peptídicos, etc) desaparecen y se carbonizan, de modo que los materiales orgánicos, no pirolizables, de carbono refractario son dominantes en los pirogramas de los suelos afectados por el fuego. Esta presencia dominante de las formas de carbono condensadas se pone de manifiesto cuando se analizan espectros de CPMAS y <sup>13</sup>C NMR de suelos quemados en los que se observa un claro incremento en la intensidad de la región del C aromático y una drástica disminución de la región de los O-alquilo. Por ello, para una mejor comprensión del ciclo global del C en suelos forestales de Andalucía es necesario identificar y cuantificar las formas de Carbono refractarias. El efecto de las prácticas de manejo forestal (p.e. los fuegos prescritos) tanto sobre las formas recalcitrantes como en la restauración de otras cualidades funcionales de los ecosistemas mediterráneos debe ser investigado.

Palabras Clave: secuestro de carbono, carbono refractario, geopolímeros, Py-GC/MS, NMR.

## INTRODUCTION

The soil is the largest terrestrial pool of carbon (2157-2293 Pg), of which ca. 70 % is organic carbon and the remain corresponds to C in carbonates (Batjes 1996). Soil organic carbon pool doubles that present in the atmosphere (760 Pg) and is about 2-3 times larger than that in living organisms in all terrestrial ecosystems (Prentice et al. 2001, Post et al. 1990). Depending on the turnover time in soil, three conceptual fractions of carbon can be distinguished: active labile and active intermediate that may remain in the soil for years or some decades, and passive or refractory remaining in soil for centuries to millennia (Belesdent & Mariotti 1996). Small deviations in the different forms of carbon in the soil may have a significant effect in the global climate change.

In certain well-aerated tropical soil environments. charcoal and oxidation resistant elemental carbon (OREC) can be degraded on decadal significantly to centennial timescales, only a fraction of the total production of OREC from biomass burning and fossil fuel combustion is likely to be sequestered in the slow-cycling "geological" carbon reservoir (Bird et al. 1999). However, in the Mediterranean regions where extreme environmental conditions alternate along the year. biological activity is not favourable to humification processes but to intense mineralization. Under such conditions, the importance of abiotic constraints such as fire and dehydration favoured by intense solar radiation are important factors in the formation of stable organic matter in the soil.

Fire is a regular factor affecting the evolution of the Mediterranean ecosystem; wildfires occur at a high frequency liberating large amounts of  $CO_2$  to the atmosphere. As the burned ecosystem regrows,  $CO_2$  is again removed from the atmosphere *via* photosynthesis and incorporated into the new vegetative growth with a net C balance that

has been considered null (Levine et al. 1995). vegetation fires produces a However, considerable amount of refractory organic carbon, mainly in the form of black coal (BC), which is composed of polyaromatic and relatively inert carbon forms produced by incomplete combustion processes. After a wildfire an increase of C in soil is observed. this has been attributed in part to the sequestration this recalcitrant. of hydrophobic organic matter (Johnson & Curtis 2001).

#### **METHODS**

An estimation of potential black coal (BC) production per year by forest fires in Andalusia was calculated for each province. This was based on previously published historical data on forest fires and on estimations of carbon stored in Mediterranean forest biomass, from the following formula:

BC = BA x ACC x BCE

where BA = burnt area in ha (mean 1991-2000); ACC = average forest carbon content (for Spain is 29.7 t/ha)\*; BCE = black carbon emissions factor\*\*

(\*) About 45% of biomass by weight is made up of carbon. The average biomass in forests for Spain is estimated in 66 t/ha (FAO 1995a,b), corresponding to c. 29.7 t of carbon/ha.

(\*\*) Calculated from the estimates of black carbon emissions described in Kuhlbusch 1998 and of global biomass burned from forest (consolidated data for: savannas, tropical, temperate and boreal forests and agricultural waste) in Levine *et al.* 1995. In residues of vegetation fires: BCE Min = 0.0135; BCE Max = 0.0593. In the form of aerosols (soot): BCE Min = 0.0015; BCE Max = 0.0018.

Natural pine forest soils (*Pinus halepensis*, *P. pinea*, *P. pinaster*) were sampled in the first 15 cm of the soil profile in recently burned and unburned sites. Five

soil samples were randomly collected from each site. Air dried samples were sieved through a 2 mm screen, liofilized and grinded.

Pyrolysis analysis was performed using a Curie Point Pyrolyzer (Horizon Inst.) connected in tandem with a GC-MS (Varian Saturn 2000). Raw samples were placed in a Fe-Ni filament and flash pyrolized at 600 °C for 5 seconds. Solid-state NMR was performed in the raw soil samples using a Bruker DMX 400 instrument with a triple resonance probe with a zirconium rotor of 7 mm  $\emptyset$  topped with a KEL-F cap. The <sup>13</sup>C resonance was 100.61 MHz and the specra were acquired using a pulse delay of 300 ms and a spinning speed of 5.5 kHz.

## BLACK CARBON PRODUCTION BY FOREST FIRES IN ANDALUSIA

Global BC production by vegetation burning is estimated to account for as much as 0.2 Pg year<sup>-1</sup>, 2.7 times the average total fossil fuel emissions of Spain and Portugal (0.0602 and 0.0137 Pg C year<sup>-1</sup>) for the period 1988–1998. BC is affecting the net C balance and may constitute a substantial fraction of the "missing carbon" in the global C budget *i.e.* BC is reducing net CO<sub>2</sub> release caused by permanent deforestation by up to 18 % (Kuhlbusch 1998) and C emissions by biomass burning by up to 5.1 %.

For the period 1992–1997, up to 91 % of all forest fires in the EU occurred in the Mediterranean countries and 40.6 % of the total burnt area corresponded to Spain. Over this period, 75 824 ha were burned each year accounting for a 0.61 % of all forests and other wood land of the EU Mediterranean countries (Zanatta *et al.*, 2000). For the period 1991–2000, the mean area affected by

fires in the Andalusian Autonomous Community was 17 205 ha year<sup>-1</sup> (Table 1) equivalent to 1.97 % of the total area and a 3.74 % of all forested and natural areas (Ministerio de Medio Ambiente 2001).

A summary of the recent forest fire history (1991-2000) in Andalusia Autonomous Community as well as an estimation of the total carbon affected is shown in Table 1. An estimation of the maximum and minimum production of black coal in the form of particulate residues or aerosols emitted (soot) by forest fires during one average year in Andalusia is shown in Table 2.

It is estimated that up to 31221.8 t of refractory materials can be formed by forest fires in Andalusia every year, at a rate of 1.815 t burnt ha<sup>-1</sup>. Part of this BC, between 766.5 and 919.8 t year<sup>-1</sup>, is emitted in the form of aerosols (soot) to the atmosphere and after some time (40 hours to 1 month) will be deposited and incorporated into sediments worldwide. and small a part of submicrometer size particles will remain airborne as part of the background planetary aerosol. However, most BC, a maximum of 30302 t year<sup>-1</sup> for Andalusia, will remain as fire residues and eventually incorporated into the soil, in or nearby, the place of the fire.

Among the Andalusian provinces, those in the coastal area (Malaga, Almeria, Huelva, Cadiz & Granada) show the higher potential for BC production in the range of 7.52-3.36 kg ha<sup>-1</sup> year<sup>-1</sup>, whereas BC production figures are lower in the the Guadalquivir Valley provinces (Seville, Jaen & Cordoba) with a BC potential production in the range of 1.94-0.72 kg ha<sup>-1</sup> year<sup>-1</sup> (Fig. 1).

	Fires (nr.)	Burnt Area (ha)	% Area Burnt	Total C*
1991	2110	65252	0.74	1937.98
1992	1559	18857	0.22	560.05
1993	1288	17344	0.20	515.12
1994	1671	36135	0.41	1073.21
1995	1389	12972	0.15	385.27
1996	739	1259	0,14	37.39
1997	750	2953	0.03	87.70
1998	1137	5240	0.06	155.63
1999	892	6627	0.08	196.82
2000	938	5413	0.06	160.77
Average	1247	17205	0.20	510,99

TABLE 1. Forest fires in Andalusia Autonomous Comunity during the period 1991-2001

Source: MMA (2001).

(\*) Average biomass affected by fire in tx1000 of carbon

TADLEADO	1	· · · · · · · · · · · · · · · · · · ·	1 \	11	C (	C · · · · · · ·
IABLE / BUT	production	(particulate residues	or aerosols	) emitted b	v torest	tires in Andallisia
TIDDE 2. DO	JIOGGECTION	(pur liculate rebraueb	of actobolb)	, enniced o	<i>j</i> 101050	mes m maanasia

<b>BC</b> in vegetation residue (t/year)		•	fires BC in soot (t/year)		Total BC (t/year)		
Province	Min	Max	Min	Max	Min	Max	
Almeria	1414.7	6214.1	157.2	188.6	1571.9	6402.7	
Cadiz	695.5	3055.2	77.3	92.7	772.8	3147.9	
Cordoba	218.4	959.5	24.3	29.1	242.7	988.6	
Granada	939.3	4125.8	104.4	125.2	1043.6	4251.0	
Huelva	1327.8	5832.6	147.5	177.0	1475.4	6009.6	
Jaen	486.6	2137.2	54.1	64.9	540.6	2202.1	
Malaga	1213.8	5331.9	134.9	161.8	1348.7	5493.7	
Seville	602.3	2645.7	66.9	80.3	669.2	2726.0	
Andalusia	6898.4	30302.0	766.5	919.8	7664.9	31221.8	

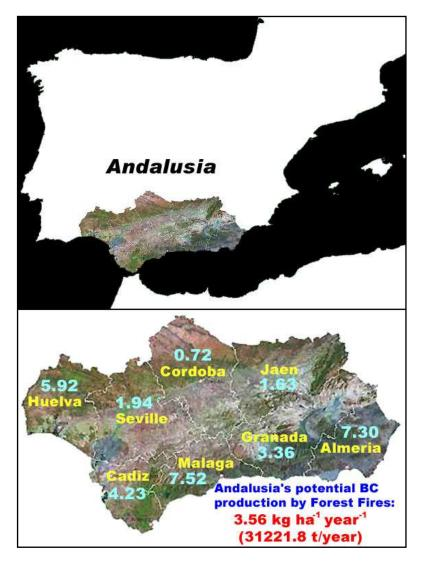


FIGURE 1. Location and map of Andalusian Autonomous Community with an indication of the potential BC production by forest fires by area unit (kg ha<sup>-1</sup> year<sup>-1</sup>).

## CONVERSION OF ORGANIC CARBON TO REFRACTORY FORMS DURING FIRE

Upon pyrolysis the control soils release a wide variety of typical organic soil pyrolysis compounds. Thus, anhydrosugar and furan compounds as well as a wide ser of nitrogen-containing products, arising respectively from carbohydrate and peptidic domains; typical methoxyphenols with both guaiacyl and syringyl skeletons, indicating the presence of microbially-reworked lignin and alkyl molecules are suggesting a moiety of recalcitrant, insoluble lipidic geopolymers already present in the unburnt soil profile. On the contrary, in the forest soils affected by fire, most pyrolysis products present in undisturbed natural soils vanishes and the dominance of charred "non pyrolyzable" refractory carbonous material is clear (Figure 2 and Table 3).

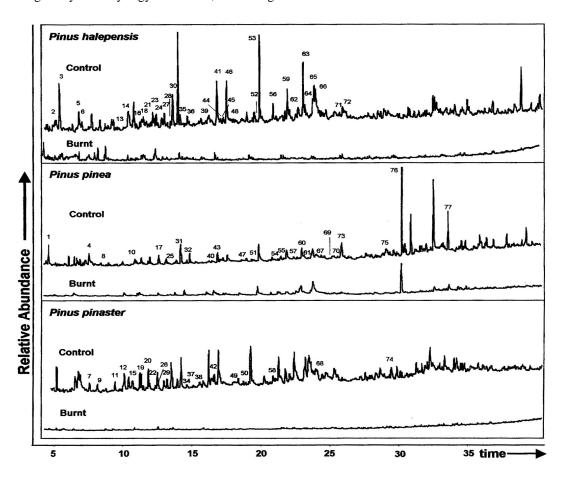


FIGURE 2. Changes in pyrogramms of raw soil samples from *Pinus halepensis*, *P. Pinea & P. Pinaster* forest soil: control soil and soil affected by forest fire (Burnt).

TABLE 3. Compounds identified by GC/MS of raw soil samples from *Pinus halepensis*, *P. pinea* & *P. pinaster* forest soil:

IDENTIFIED COMPOUNDS BY PY-GC-MS						
1 benzene	27 o-cresol	53 vinylguiacol				
2 2-methyl-2-cyclopentene-1-one	28 2-furoic acid methyl ester	54 trans propenylphenol				
3 toluene	29 4-methylphenol,pcresol	55 2,6-dimethoxypenol				
4 furfural	30 2,6 dimethylphenol	56 eugenol				
5 1H pyrrole 3 methyl	31 guiacol	57 4-propylguiacol				
6 2-hydroxymethylfuran	32 levogluconone	58 3-methylindole				
7 styrene	33 3-hydroxy-2-methyl- -(4H)-pyran-4-one	59 vanillin				
8 cyclopente-1-ene-3,4-dione	34 dimethyldihydropyranose	60 cis isoeugenol				
9 2-methyl-2-cyclopente-1-one	35 phenylacetonitrile	61 4-hydroxyacetophenone				
10 2-acethylfuran	36 3-hydroxy-2methyl- -(4H)-pyran-4-one	62 homovanillin				
11 2,3-dihydro-5-methylfuran-2-one	37 2,4-dimethylphenol	63 isoeugenol trans				
12 5-methyl-2-fufuraldehyde	38 benzoic acid	64 1-(4-hydroxy- -3-methoxyphenyl) propyne				
13 benzylalcohol	39 4-ethylphenol	65 acetovanillone				
14 benzaldehyde	40 catechol	66 vanilliv acid methyl ester				
15 phenol	41 2-acetoxy-5-ethylfuran	67 4-ethyl-2,6-dimethoxyphenol				
16 5-methyl-2-fufuraldehyde	42 3,5-dihydroxy-2-methyl- -(4H)-pyran-4-one	68 guaiacylacetone				
17 4-hydroxy-5,6-dihydro- -(2H)-pyran-2-one	43 methylguaiacol	69 2,6-dimethoxy-4-vinyphenol				
18 5,6-dihydropyran-2,5-dione	44 5-hydroxyl-2-fufuraldehyde	70 1,6,anhydro-b-glucofuranose				
19 3-hydroxy-2-methyl- -2-cyclopenten-1-one	45 metoxymethylbencene	71 guaiacylpropan-2-one				
20 2,4-dihydropyran-3-one	46 4-vinylphenol	72 propiovanillone				
21 2-methoxytoluene	47 4-methylcatecol	73 guaiacyl vinylketone				
22 2-hydroxy-3-methyl-2- -cyclopenten-1-one	48 4ethyl-2-methylphenol	74 trans coniferaldehyde				
23 4-isopropyltoluene ó mentatriene	49 4-ethylguiacol	75 retene				
24 2,3-dimethylcyclopenten-1-one	50 4-hydroxybenxyl alcohol	76 myristic acid				
25 hydroxymethyldihidropyranone	51 indole	77 palmitic acid				
26 5-ethyl-2-fufural	52 1,4-dideoxy-D-glycerohex- -1-enopyranos-3-ulose	4				

The formation of condensed refractory materials after a forest fire is again apparent in the CPMAS <sup>13</sup>C NMR spectra. A neat increase in the intensity of the aromatic C region (160 to 110 ppm) is observed while

that of the O-alkyl C region (110 to 60 ppm) decreases drastically. CPMAS <sup>13</sup>C spectra of samples from a *Pinus halepensis* forest soil and intensity distribution (% of total signal intensity) is shown in Fig. 3

Integrated Region (ppm)	Control	Burnt
325.88 - 301.44	0.35	0.11
301.44 - 244.72	0.68	3.34
244.72 - 186.72	3.37	2.87
186.72 - 160.27	7.92	7.75
160.27 - 140.39	5.41	11.89
140.39 - 109.93	11.57	42.33
109.93 - 90.78	6.99	5.46
90.78 - 60.32	26.97	5.98
60.32 - 45.55	8.23	3.04
45.55 - 0.50	27.71	13.88
0.5040.17	0.78	3.34

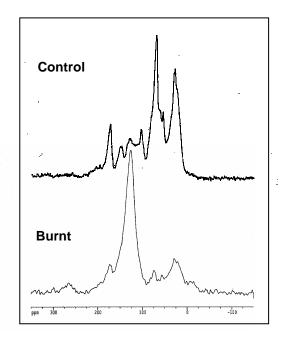


FIGURE 3. Changes on CPMAS <sup>13</sup>C spectra and intensity distribution of raw soil samples from a *Pinus halepensis* forest: control soil and soil affected by forest fire (Burnt)

### CONCLUSIONS

Fire is often perceived as a destructive force, however under certain circumstances, fire is a natural and necessary component of native and human influenced ecosystems (Komarek 1974; Caldararo 2002). It is well known the beneficial effects of fire on native plant germination and growth and by eliminating the organic litter accumulated in the forests.

After a forest fire, an increase in soil carbon is observed. New carbon species, mainly in the form of charcoal and other charred materials, enters the soil organic pool, and the organic matter already present experiments the soil molecular in modifications that affects structural and colloidal (condensation, aromaticity and solubility) properties. This conduces to the formation and stable sequestration of highly refractory charcoal and recalcitrant, hydrophobic organic matter in the forest soil, as described in previous work (Almendros et al. 1990; Johnson & Curtis 2001) and confirmed by the results presented here.

Under the Mediterranean environmental conditions, characterized by drastic temperature and moist differences along the year influencing, in part, a high frequency of forest fires, the phenomena conducing to the formation of black carbon and charred materials in the soil are particularly favored. These forms of carbon are highly resistant to oxidation and represents a relevant part of the long-term geological soil's carbon pool. The potential for black carbon formation only from forest fires in the form of residues of vegetation fires (mainly charcoal) and soot (aerosols) for Andalusia is estimated in up to  $0.31 \times 10^5$ t/year. For a better estimation of the most stable soil carbon pool, black carbon inventories must be tuned including soil charred materials and geopolymers and this

shall rely on data obtained from experimental evidence.

In order to be able to forecast C and turnover in soil for а better understanding of the global C cycle, a proper identification and quantification of refractory carbonous materials is necessary. There is also a need to study the real size and turnover rates of the refractory carbon pools in a range of Mediterranean forest soils, and the effect of different forest management practices (ie. prescribed fires) in sustaining or increasing long-term organic matter, as well as in restoring some of other functional qualities of Mediterranean ecosystems.

#### REFERENCES

- Almendros, G., González-Vila F.J., Martín, F. (1990). Fire-induced transformation of soil organic matter from an oak forest: an experimental approach to the effects of fire on humic substances. *Soil Science* 149, 158-168.
- Balesdent, J., Mariotti, A. (1996.) Measurement of soil organic matter turnover using <sup>13</sup>C natural abundance. In *Mass Spectrometry of Soils*. (eds. Boutton T. W. & Yamasaki S. I.). M. Decker, New York, USA.
- Batjes, N.H. (1996). Total carbon and nitrogen in the soils of the world. *European Journal of Soil Sciences* 47, 151-163.
- Bird, M.I., Moyo, C., Veenendaal, E.M., Lloyd, J., Frost P. (1999). Stability of elemental carbon in savanna soil. *Global Biogeochemical Cycles*, 13, 923-932.
- Caldararo, N. (2002). Human ecological intervention and the role of forest fires in human ecology. *The Science of the Total Environment* 292, 141-165.
- FAO. (1995a). *State of the world forests*. Report 48p, Rome.

- FAO. (1995b). Forest resources assessment, global synthesis. FAO Forestry Paper No. 124, 44p., Rome.
- Johnson, D.W. y Curtis P.S. (2001). Effects of forest management on soil C and N storage: meta analysis. *Forest Ecology and Management* 140, 227-238.
- Komarek, E.V. (1974). Effects of fire in temperate forest and related ecosystems: Southeastern U.S. In: Kozlowski, T. T.; Ahlgren, C. E., eds. *Fire and ecosystems*. New York: Academic Press: 251-277
- Kuhlbusch, T.A.J. (1998). Black carbon and the carbon cycle. *Science*, 280, 1903-1904.
- Levine J. S., Cofer W. R., Cahoon D. R., Winstead E. L. (1995) Biomass Burning: A Driver for Global Change. *Environmental Science & Technology*, 29, 120A-125A.
- MMA. (2001). Estadísticas sobre incendios forestales: Nº de Incendios y Superficies por Provincias y CC.AA. Años 1999-2000. Informes de la Dirección Gral. De Conservación de la

Naturaleza, Ministerio de Medio Ambiente. URL: http://www.incendiosforestales.org.

- Post, W.M., Peng, T.H., Emanuel, W.R., King, A.W., Dale, V.H., De Angelis, D.L. (1990). The global carbon cycle. *American Scientist* 78, 310-326.
- Prentice, I.C., Farquhar, G.D., Fasham, M.J.R., Goulden, M.L., Heimann, M., Jaramillo, V.J., Kheshgi, H.S., Le Quéré, C., Scholes R.J., Wallace D.W.R. (2001). The Carbon Cycle and Atmospheric Carbon Dioxide. In *Climate Change 2001: The Scientific Basis.* (eds. Houghton J. T., Ding Y., Griggs D. J., Noguer M., van der Linden P. J., Dai X., Maskell K., Johnson C. A.). Cambridge University Press, Cambridge, NY, USA.
- Zanatta, Y., Mikkola, E., Engels, M. (2000). Forest and environment. *Statistics in Focus*. Agriculture & Fisheries 17.